# Dalton State College College Senior Survey 2017 Results

**Graduating Seniors** 

Dalton State College N=24

Public 4yr Colleges N=958

Higher Education Research Institute, University of California at Los Angeles

# THE COLLEGE EXPERIENCE

Results from the College Senior Survey (CSS) connect academic, civic, and diversity outcomes with college experiences to examine the institutional impact of:

- Academic experiences
- Co-curricular experiences
- Diversity
- Future plans
- Satisfaction



### **Table of Contents**

#### Demographics

Sex and Race/Ethnicity

**Major** 

**Finances** 

#### Academic Outcomes and Experiences

**Habits of Mind** 

**Pluralistic Orientation** 

**Academic Self-Concept** 

Faculty Interaction: Mentorship

**General Interpersonal Validation** 

**Academic Outcomes** 

**Academic Enhancement Experiences** 

**Active and Collaborative Learning** 

Written and Oral Communication

#### Co-Curricular Outcomes and Experiences

**Social Agency** 

Civic Engagement

**Civic Awareness** 

Leadership

**Health and Wellness** 

#### <u>Diversity</u>

**Positive Cross-Racial Interaction** 

**Negative Cross-Racial Interaction** 

Sense of Belonging

**Diversity Outcomes** 

**Campus Climate and Diversity** 

#### Future Plans

**Preparedness for Future Plans** 

**Employment** 

**Graduate/Professional School** 

**Probable Career/Occupation** 

**Career Consideration** 

#### Satisfaction

**Overall Satisfaction** 

Satisfaction with Academic Support and Courses

**Satisfaction with Campus Diversity** 

Satisfaction with Services and Community



### A Note about CIRP Constructs

# The CIRP constructs illustrate important information from the CSS about your students.

#### Constructs

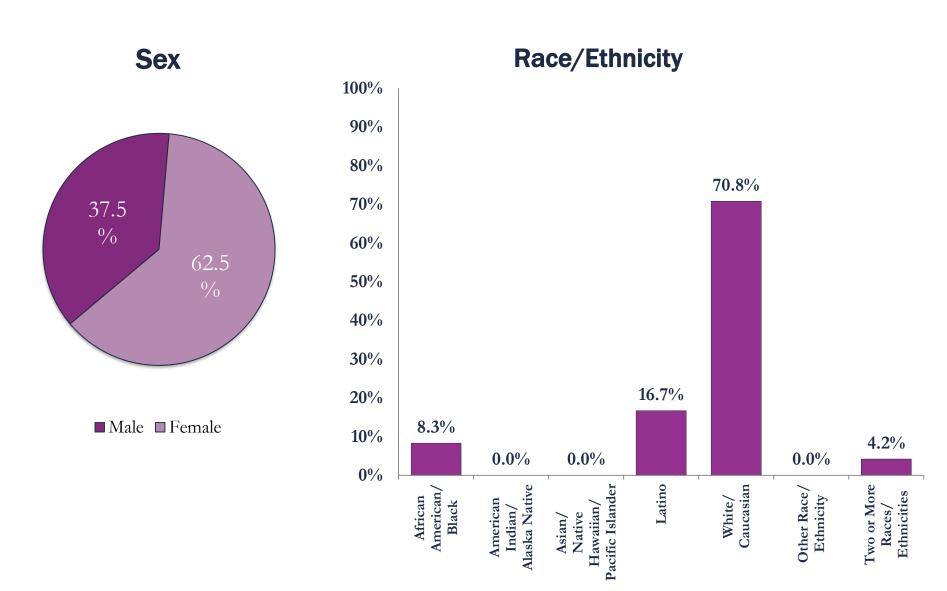
Constructs statistically aggregate questions from CIRP surveys that tap into key features of the college experience. These student traits and institutional practices contribute to learning and development in college.

### **Longitudinal Constructs**

Constructs that are included in the CIRP TFS and CSS that measure change in your student population over time.

2017 College Senior Survey

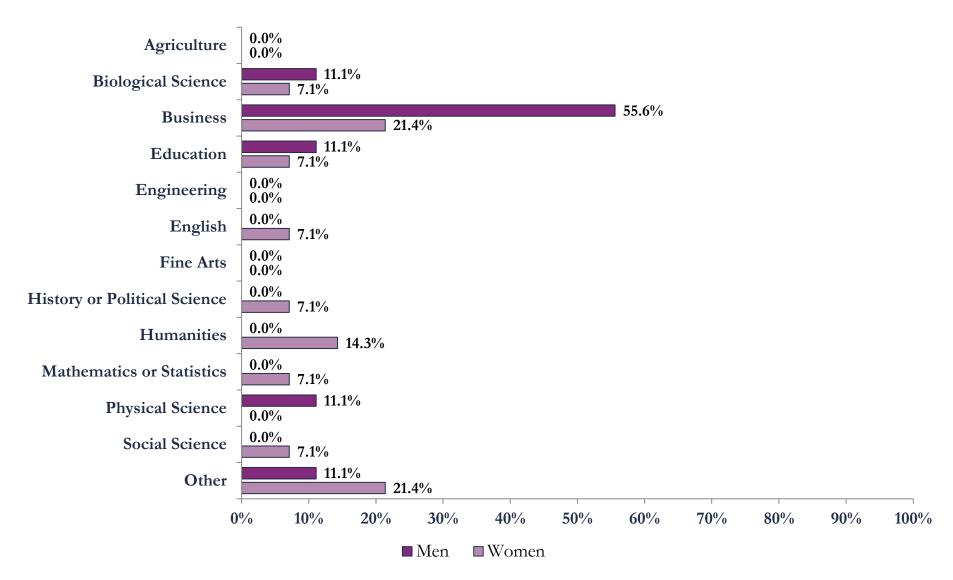




2017 College Senior Survey

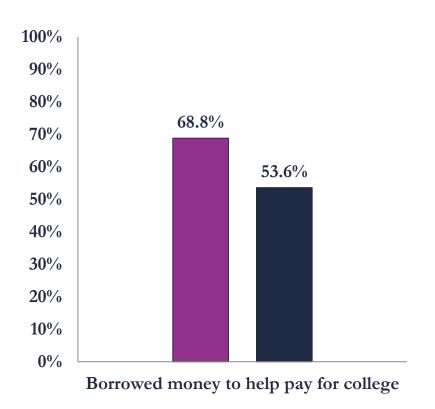


### **Primary Major (Aggregated)**





#### **Finances**



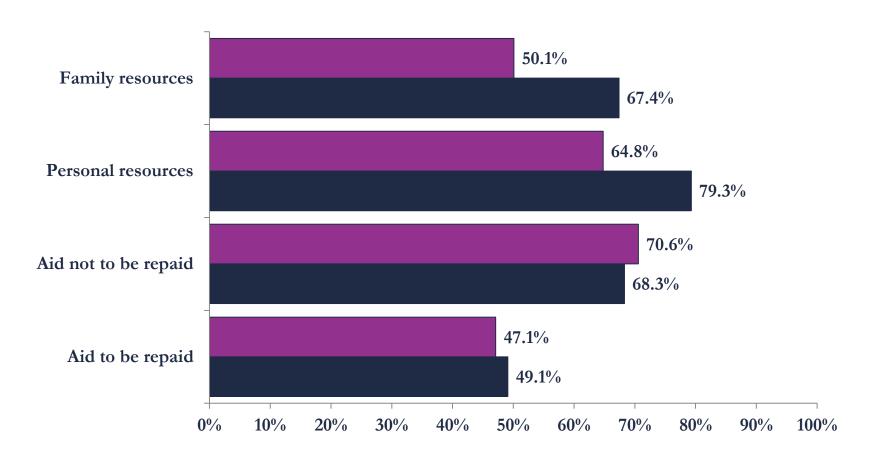
#### **Median Amount Borrowed**

Your Institution	\$20,000.00
Comparison Group	\$20,000.00

■ Your Institution ■ Comparison Group



### **Finances:** Sources of Funding for College Expenses



■ Your Institution ■ Comparison Group

8



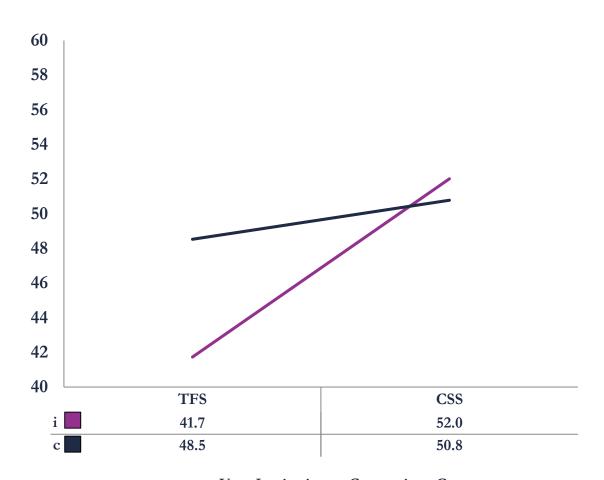
# **Academic Outcomes and Experiences**

Students develop skills, knowledge, and abilities through their experiences both in and out of the classroom.



### **Habits of Mind**

Habits of Mind is a unified measure of the behaviors and traits associated with academic success. These learning behaviors are seen as the foundation for lifelong learning.



#### ■ Your Institution ■ Comparison Group

#### **Construct Items**

- Support your opinions with a logical argument
- Seek solutions to problems and explain them to others
- Seek alternative solutions to a problem
- Evaluate the quality or reliability of information you received
- Ask questions in class
- Take a risk because you felt you had more to gain
- Seek feedback on your academic work
- Explore topics on your own, even though it was not required for a class
- Revise your papers to improve your writing
- Look up scientific research articles and resources
- Accept mistakes as part of the learning process

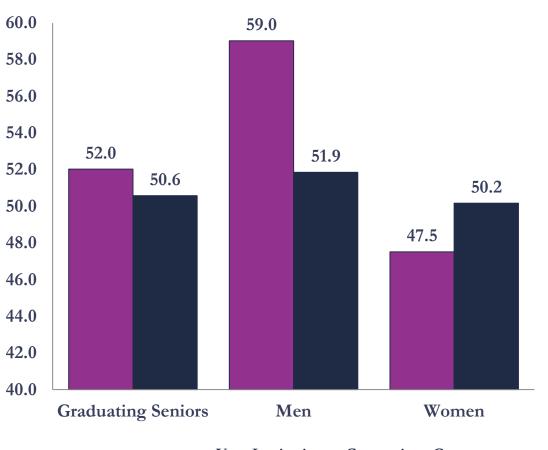
2017 College Senior Survey

10



### **Pluralistic Orientation**

Pluralistic Orientation is a unified measure of skills and dispositions appropriate for living and working in a diverse society.



#### **Construct Items**

- Tolerance of others with different beliefs
- Ability to work cooperatively with diverse people
- Openness to having my own views challenged
- Ability to see the world from someone else's perspective
- Ability to discuss and negotiate controversial issues

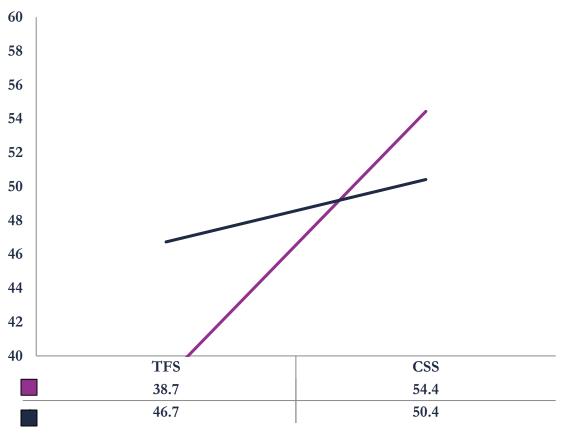
11

■ Your Institution ■ Comparison Group



### **Academic Self-Concept**

Self-awareness and confidence in academic environments help students learn by encouraging their intellectual inquiry. *Academic Self-Concept* is a unified measure of students' beliefs about their abilities and confidence in academic environments.



#### **Construct Items**

12

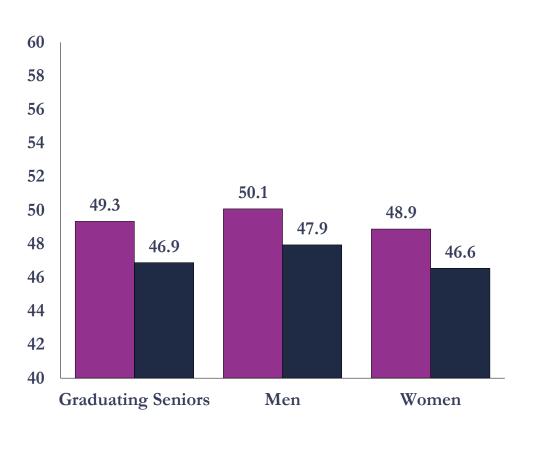
- Self-rated academic ability
- Self-rated self-confidence (intellectual)
- Self-rated drive to achieve
- Self-rated mathematical ability

■ Your Institution ■ Comparison Group



### **Faculty Interaction**

Faculty Interaction: Mentorship measures the extent to which students and faculty have mentoring relationships that foster both academic and personal support and guidance.



#### ■ Your Institution ■ Comparison Group

#### **Construct Items**

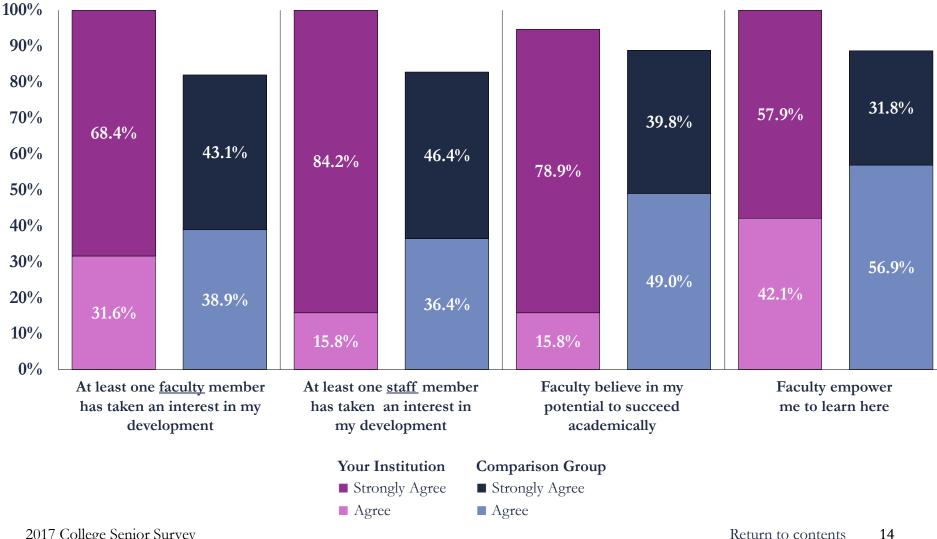
- Help in achieving your professional goals
- Advice and guidance about your educational program
- Emotional support and encouragement
- Feedback on your academic work (outside of grades)
- An opportunity to discuss coursework outside of class
- Encouragement to pursue graduate/professional study
- Help to improve your study skills
- A letter of recommendation
- An opportunity to work on a research project

2017 College Senior Survey



### **General Interpersonal Validation**

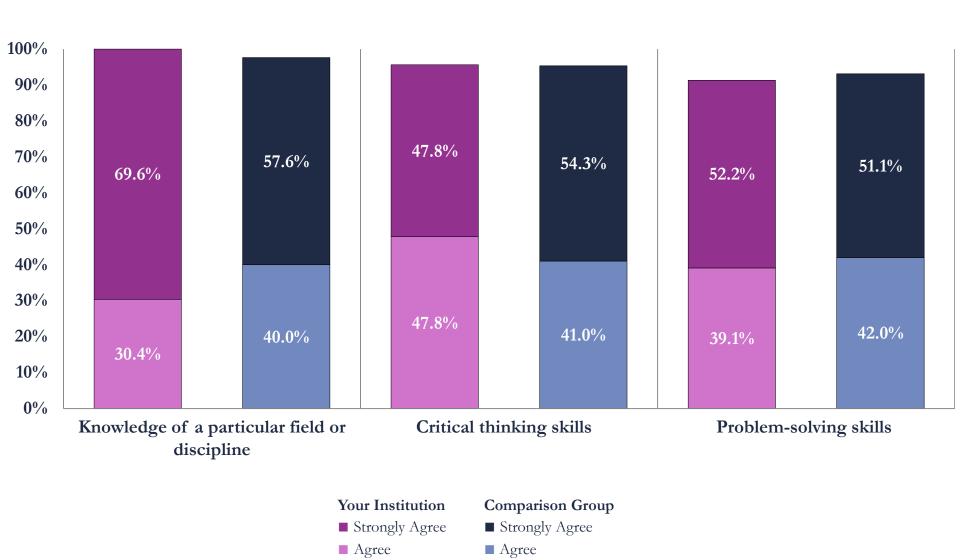
These items measure the extent to which students believe faculty and staff provide attention to their development.





### **Academic Outcomes**

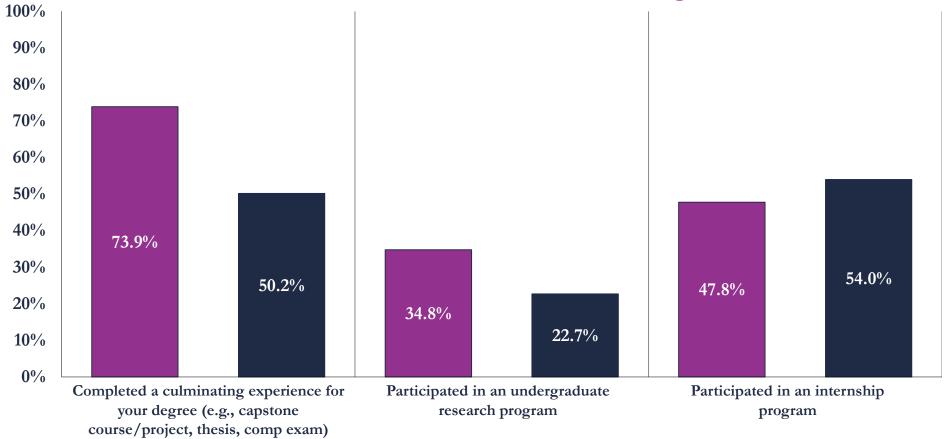
These items illustrate the extent to which students agree that this institution has contributed to their academic skills and abilities.



2017 College Senior Survey

### **Academic Enhancement Experiences**

Opportunities to apply learning inside and outside the classroom augment students' academic involvement, allowing them to make meaningful intellectual connections and communicate their knowledge to others.



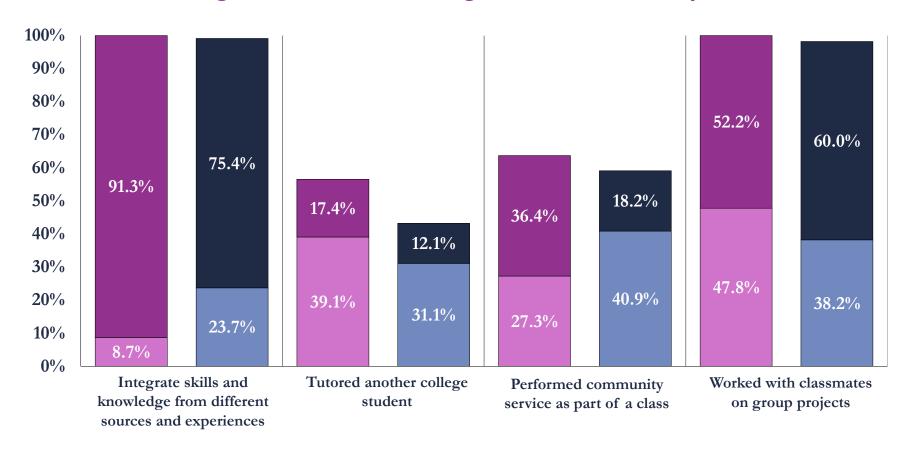
■ Your Institution ■ Comparison Group


16



### **Active and Collaborative Learning**

These items illustrate the extent to which students have deepened their knowledge of course material through interaction with faculty and other students.

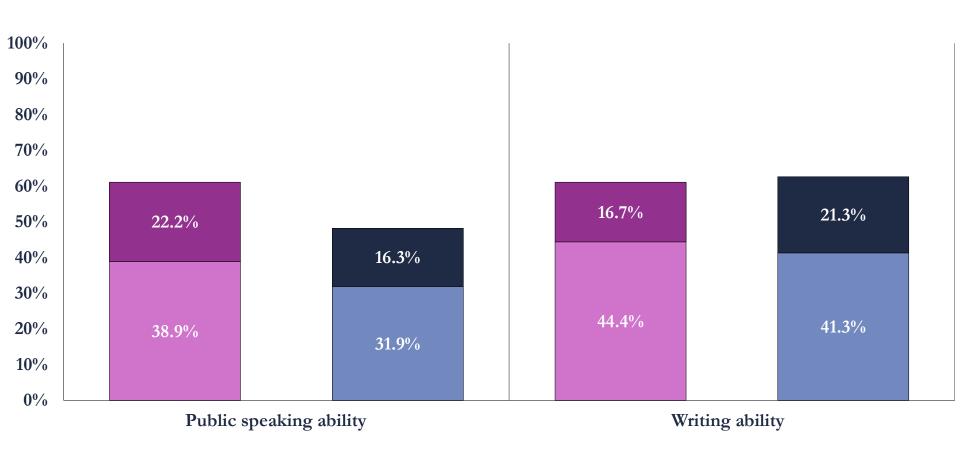






### **Written and Oral Communication**

Effective communication skills are essential prerequisites for success in today's world, both personally and professionally.



Your Institution

■ Highest 10%

■ Above Average

Comparison Group

■ Highest 10%

■ Above Average



# **Co-Curricular Outcomes and Experiences**

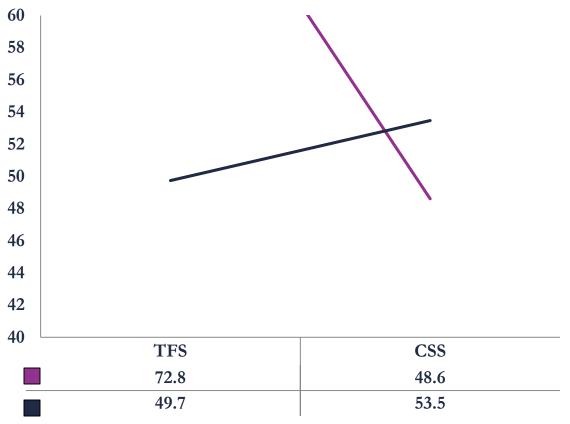
Co-curricular experiences provide opportunities for students to grow intellectually, interpersonally, and emotionally.

19



### **Social Agency**

Activities and beliefs equip and empower students to create a world that is equitable, just, democratic, and sustainable. Social Agency measures the extent to which students value political and social involvement as a personal goal.



#### **Construct Items**

- Participating in a community action program
- Helping to promote racial understanding
- Becoming a community leader
- Keeping up to date with political affairs
- Influencing social values
- Helping others who are in difficulty

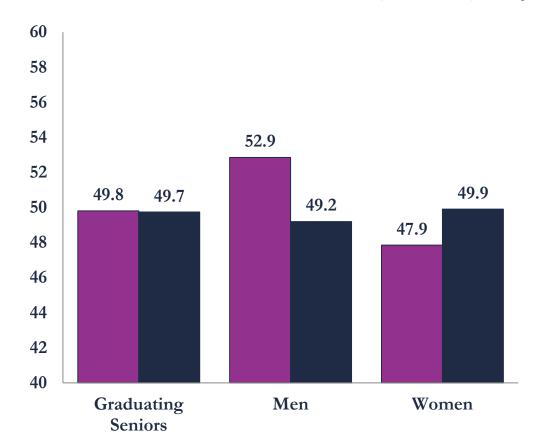
■ Your Institution ■ Comparison Group



### **Civic Engagement**

Engaged citizens are a critical element in the functioning of our democratic society.

Civic Engagement measures the extent to which students are motivated and involved in civic, electoral, and political activities.



#### ■ Your Institution ■ Comparison Group

#### **Construct Items**

- I am interested in seeking information about current social and political issues
- Publicly communicated your opinion about a cause (e.g., blog, email, petition)
- Worked on a local, state, or national political campaign
- Demonstrated for a cause (e.g., boycott, rally, protest)
- Goal: Keeping up to date with political affairs
- Goal: Influencing social values
- Helped raise money for a cause or campaign
- Performed volunteer or community service work

2017 College Senior Survey



### **Civic Awareness**

The ability to evaluate, question, and develop solutions affecting local and global communities is an important skill. *Civic Awareness* measures students' understanding of the issues facing their community, nation, and the world.



#### **Construct Items**

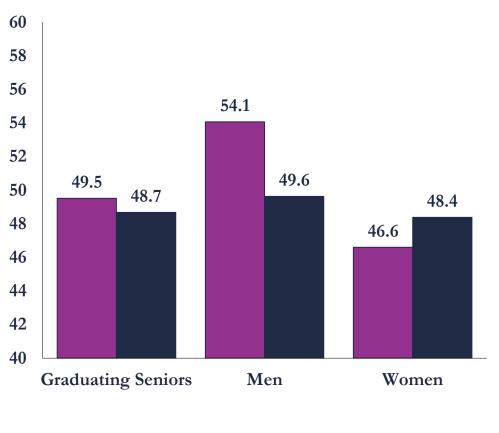
- Understanding of national issues
- Understanding of global issues
- Understanding of the problems facing your community

2017 College Senior Survey 22



### Leadership

Leadership measures students' beliefs about their leadership development and capability, and their experiences as a leader.



#### **Construct Items**

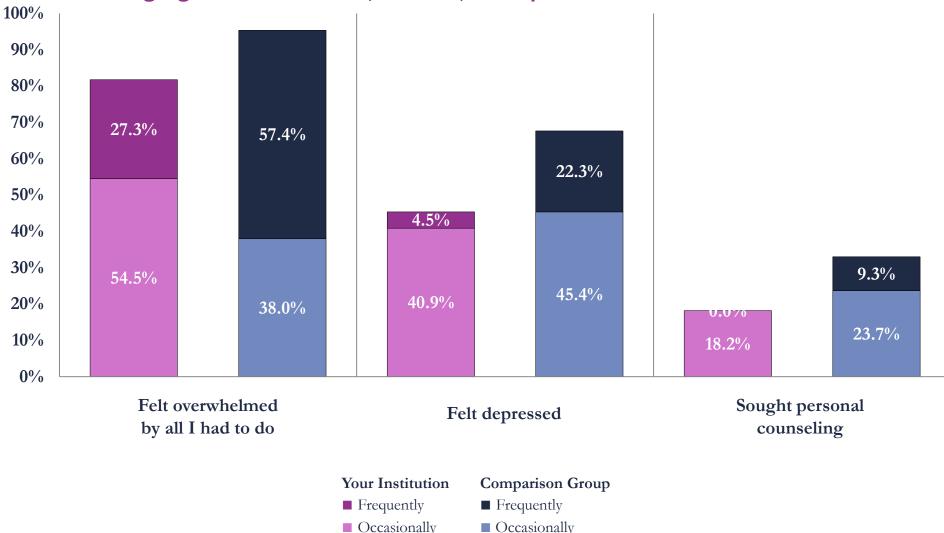
- Self-rated leadership ability
- I have effectively led a group to a common purpose
- Held a leadership position in an organization
- Participated in leadership training

■ Your Institution ■ Comparison Group

2017 College Senior Survey Return to contents 23

### **Health and Wellness**

Students' physical and emotional well-being can affect many important aspects of the student experience, including academic performance and persistence. These items gauge student behaviors, attitudes, and experiences related to health and wellness.



### **Health and Wellness**

Students' physical and emotional well-being can affect many important aspects of the student experience, including academic performance and persistence. These items gauge student behaviors, attitudes, and experiences related to health and wellness.



Self-rated Emotional health

Self-rated Physical health



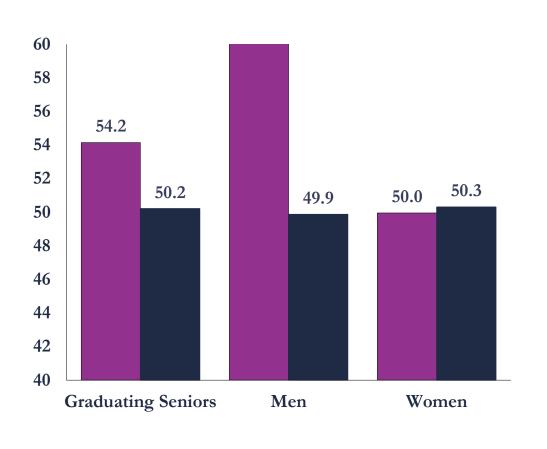


# **Diversity**



### **Positive Cross-Racial Interaction**

Contact with diverse peers allows students to gain valuable insights about themselves and others. *Positive Cross-Racial Interaction* is a unified measure of students' level of positive interaction with diverse peers.



#### **Construct Items**

- Had intellectual discussions outside of class
- Shared personal feelings and problems
- Dined or shared a meal
- Had meaningful and honest discussions about race/ethnic relations outside of class
- Studied or prepared for class

27

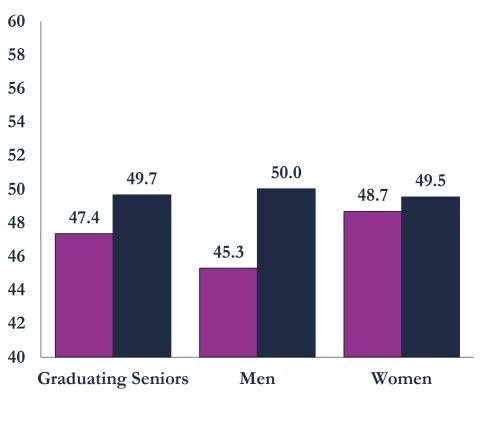
• Socialized or partied

■ Your Institution ■ Comparison Group



### **Negative Cross-Racial Interaction**

Contact with diverse peers allows students to gain valuable insights about themselves and others. *Negative Cross-Racial Interaction* is a unified measure of students' level of negative interaction with diverse peers.



#### **Construct Items**

- Had tense, somewhat hostile interactions
- Felt insulted or threatened because of your race/ethnicity

28

• Had guarded, cautious interactions

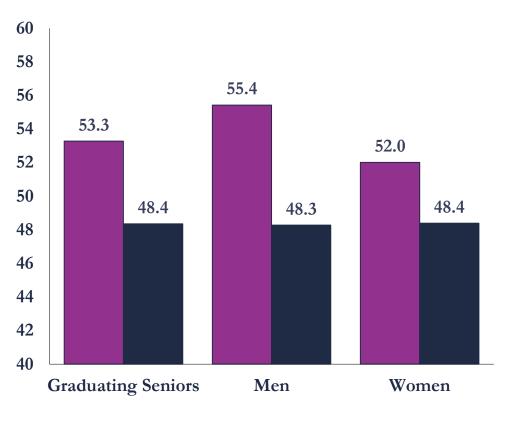
■ Your Institution ■ Comparison Group



# **Sense of Belonging**

The campus community is a powerful source of influence on students' development.

Sense of Belonging measures the extent to which students feel a sense of academic and social integration on campus.



#### **Construct Items**

- I feel I am a member of this campus
- I feel a sense of belonging to this college
- If asked, I would recommend this college to others

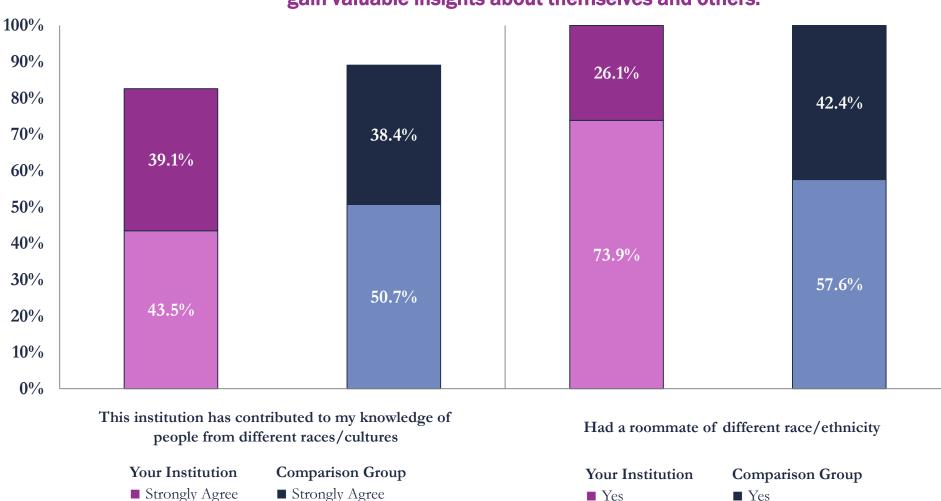
29

■ Your Institution ■ Comparison Group

### **Diversity Outcomes**

Contact with diverse students, faculty, and ideas allows students to gain valuable insights about themselves and others.

No



Agree

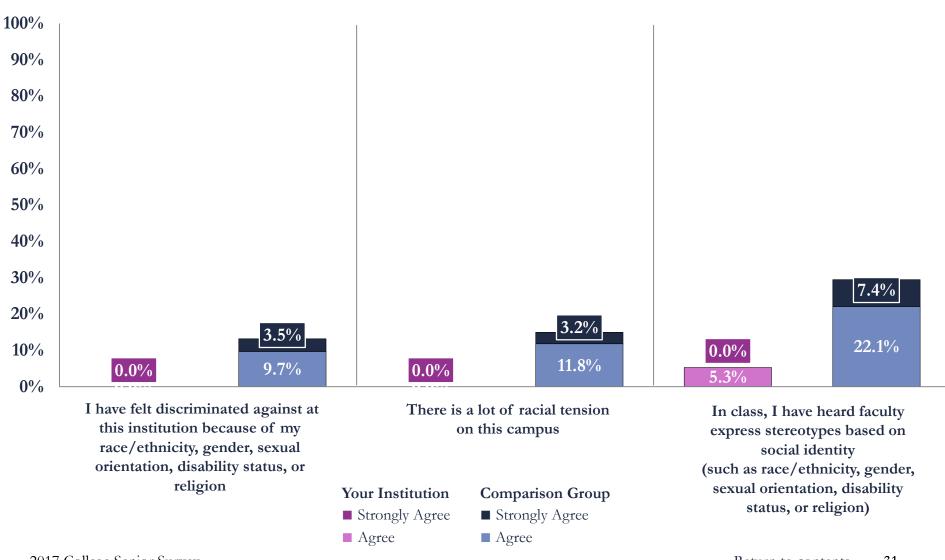
■ Agree

■ No



### **Campus Climate and Diversity**

A diverse and inclusive campus environment strengthens students' learning experiences and prepares them to participate in an increasingly diverse society.





# **Future Plans**

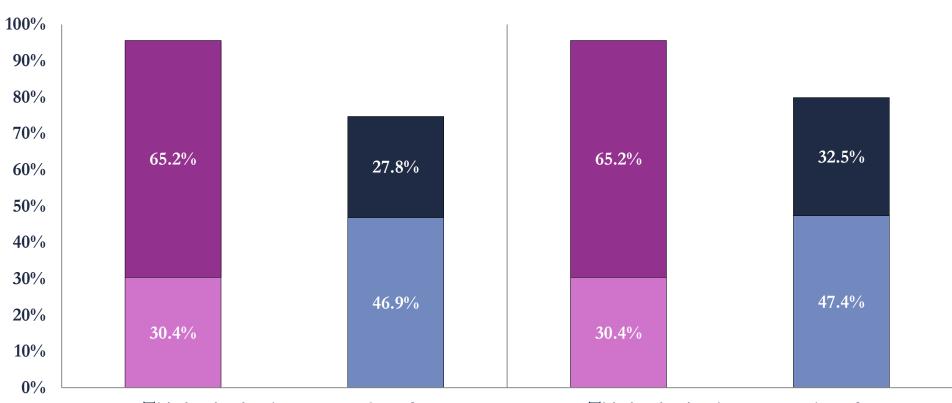
This section describes students' degree aspirations and career plans.

32



### **Future Plans**

#### **Preparedness for Future Plans**



This institution has prepared me for employment after college

This institution has prepared me for graduate or advanced education





### **Future Plans: Employment**

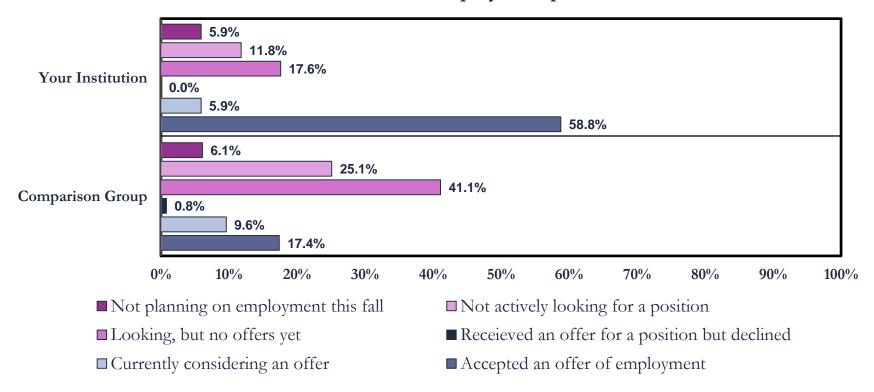
#### Planned Primary Activity Fall 2017

Working full-time

Working part-time

Your	Comp
<u>Inst</u>	<u>Group</u>
82.4%	73.5%
11.8%	42.9%

#### Current state of employment plans



2017 College Senior Survey



# **Future Plans: Graduate/Professional School**

Planned Activity Fall 2017	Your Institution	Comparison Group
Attend graduate/professional school full-time	17.6%	26.7%
Attend graduate/professional school part-time	29.4%	13.2%
Current State of Educational Plans		
Accepted and will be attending in fall	17.6%	13.3%
Still awaiting responses, no acceptances	5.9%	6.7%
No plans to apply to school now or in the future	11.8%	15.5%

2017 College Senior Survey

35



### **Future Plans**

### **Probable Career/Occupation**

Career/Occupation Artist	Your <u>Inst</u> 5.0%	Comp Group 4.2%	Career/Occupation  Homemaker (full-time)	Your <u>Inst</u> 0.0%	Comp Group 0.1%
Business	25.0%	16.6%	Lawyer	0.0%	2.3%
Business (Clerical)	0.0%	1.1%	Military (career)	0.0%	0.0%
College Teacher	0.0%	2.2%	Nurse	10.0%	4.3%
Doctor (MD or DDS)	0.0%	2.4%	Research scientist	0.0%	3.0%
Education (secondary)	15.0%	10.9%	Social/welfare/rec worker	0.0%	4.0%
Engineer	5.0%	2.0%	Skilled worker	0.0%	0.0%
Government	0.0%	3.6%	Other choice	30.0%	19.9%
Health professional	5.0%	7.9%	Undecided	5.0%	6.1%

2017 College Senior Survey Return to contents

36



### **Future Plans**

# When thinking about your career path after college, how important are the following considerations:

(Percentages combine "Essential" and "Very Important" responses)

	Your Institution	Comparison Group
Work/Life balance	94.2%	91.4%
Stable, secure future	94.1%	90.5%
Availability of jobs	82.3%	84.6%
Ability to pay off debt	87.6%	78.3%
Leadership potential	64.7%	66.3%
Expression of personal values	64.7%	70.5%
Creativity and initiative	58.8%	61.1%
High income potential	52.9%	66.4%
Working for social change	47.1%	58.5%
Social recognition or status	43.8%	37.3%
Connection to college major	88.2%	68.3%

37



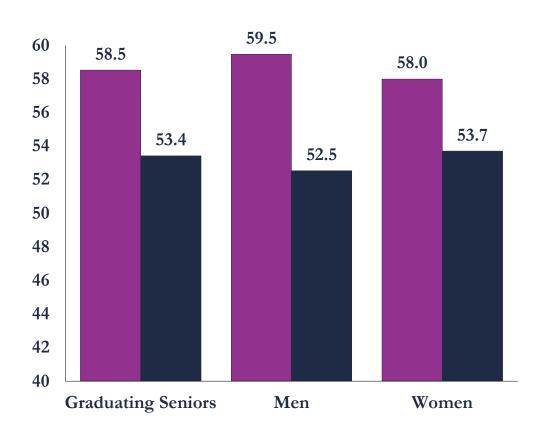
# **Satisfaction**

Understanding how students perceive their college experience identifies areas that are working well and sheds light on those that need improvement.



### **Overall Satisfaction**

Overall Satisfaction measures students' satisfaction with the college experience.



#### **Construct Items**

- Overall college experience
- If you could make your college choice over, would still choose to enroll at your current college
- Overall quality of instruction

■ Your Institution ■ Comparison Group

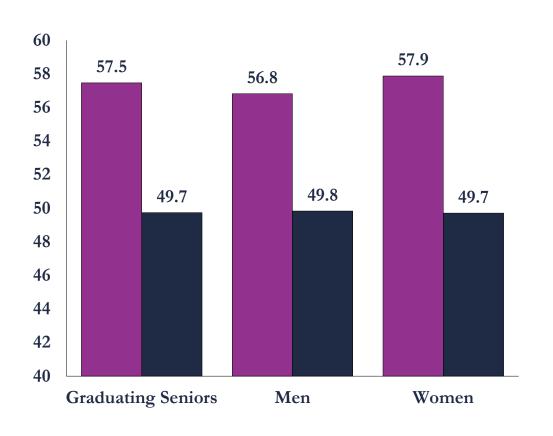
2017 College Senior Survey

39



### **Satisfaction with Coursework**

Satisfaction with Coursework measures the extent to which students see their coursework as relevant, useful, and applicable to their academic success and future plans.



#### **Construct Items**

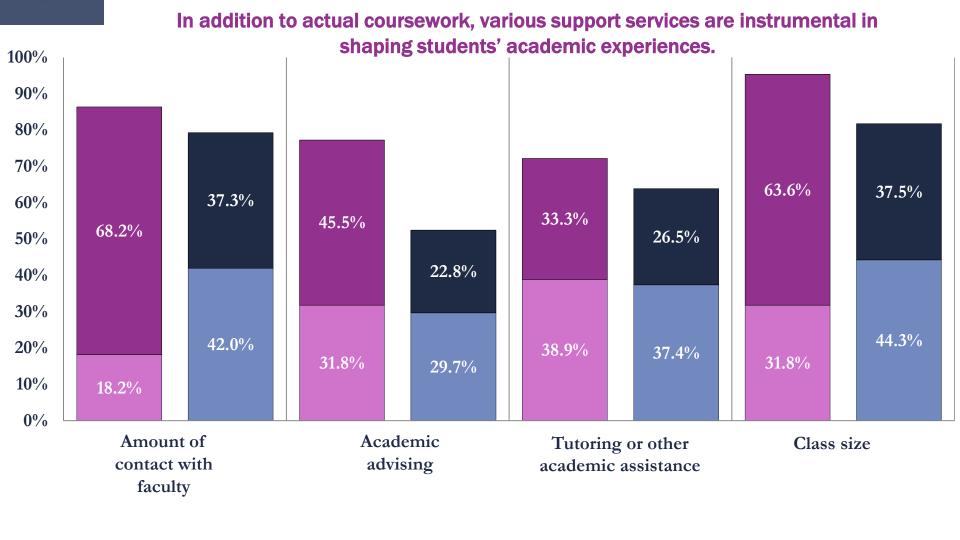
Relevance of coursework to future career plans


40

- Relevance of coursework to everyday life
- Courses in your major field
- General education or core curriculum courses

■ Your Institution ■ Comparison Group

### **Satisfaction with Academic Support and Courses**





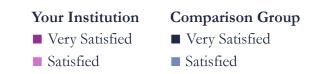
### **Satisfaction with Campus Diversity**

A diverse campus-including students, faculty, and ideas-has a powerful impact on the student experience. These items gauge satisfaction with the diversity of the student body, faculty, and beliefs.

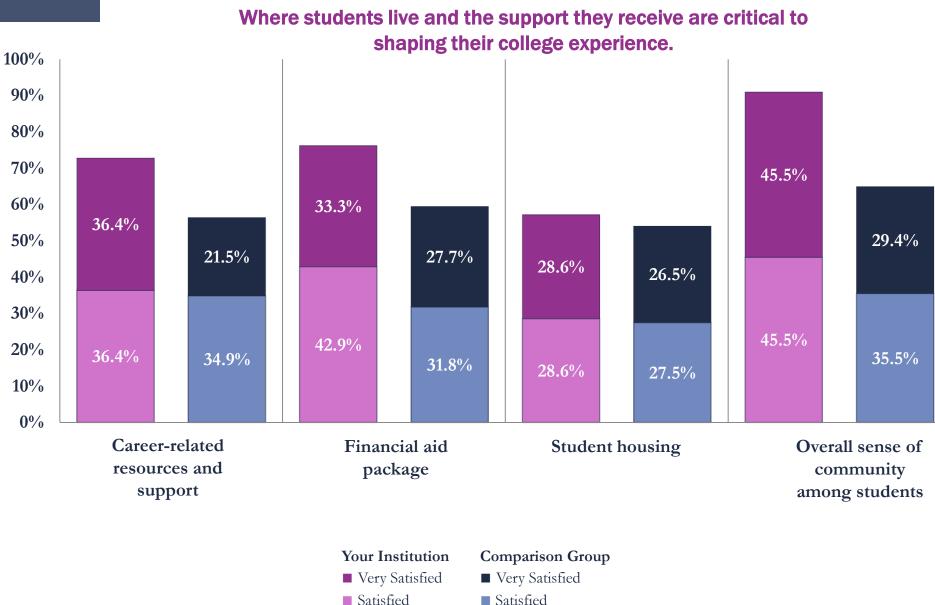


Respect for the expression of diverse beliefs

Racial/ethnic diversity of the student body



### **Satisfaction with Services and Community**





# The more you get to know your students, the better you can understand their needs.

# For more information about HERI/CIRP Surveys

The Freshman Survey
Your First College Year Survey
Diverse Learning Environments Survey
College Senior Survey
Staff Climate Survey
The Faculty Survey

Please contact: heri@ucla.edu (310) 825-1925 www.heri.ucla.edu